

HOOVER

Elevation E Presidential Series

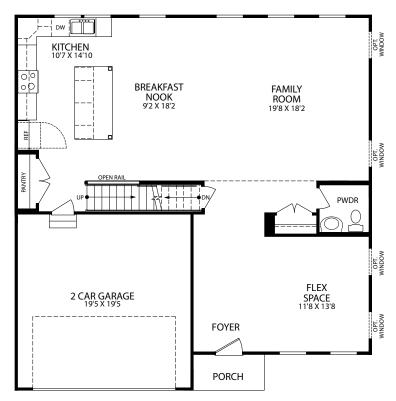








Elevation E Presidential Series



SECOND FLOOR



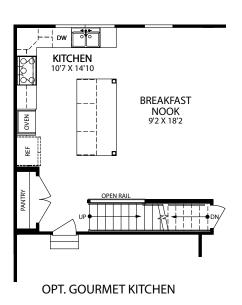
- 4 Bedrooms
- · 2 Car Garage
- 2.5-4.5 Bathrooms
- 2,762-3,900 Finished Sq. Ft.

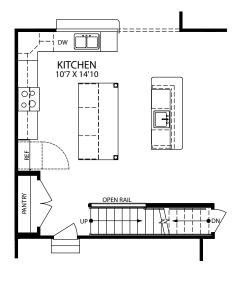




Elevation E Presidential Series



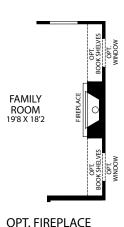




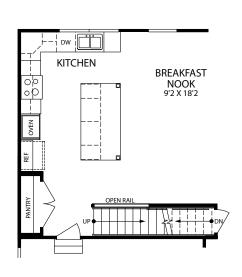
OPT. SECOND ISLAND







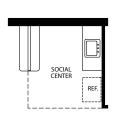
OPT. FIREPLACE



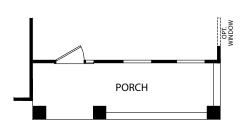
OPT. CHEF'S KITCHEN



LOWER LEVEL SHOWER BATH



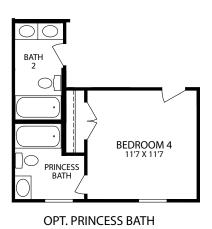
OPT. SOCIAL CENTER



OPT. FULL PORCH - ELEVATION E





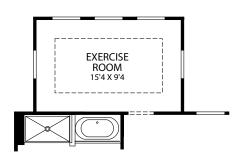




OPT. ALT. DOOR LOCATION

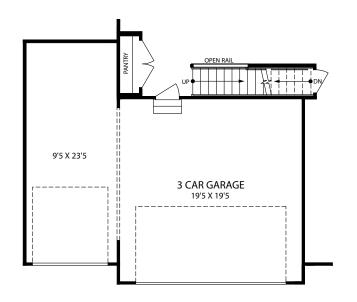


OPT. FIRST LADY MASTER BATH (ONLY AVAILABLE WITH FIRST FLOOR SUNROOM)

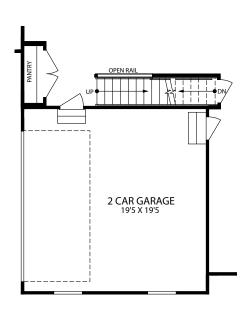


OPT. EXERCISE ROOM AT MASTER BEDROOM (ONLY AVAILABLE WITH FIRST FLOOR SUNROOM)

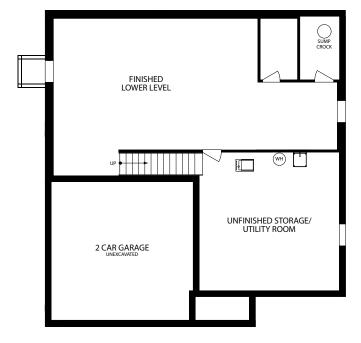




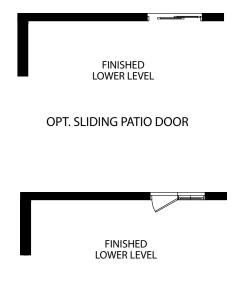
OPT. 3 CAR FRONT ENTRY GARAGE



OPT. 2 CAR SIDE ENTRY GARAGE



FINISHED LOWER LEVEL "E" ELEVATION HIGH SIDE

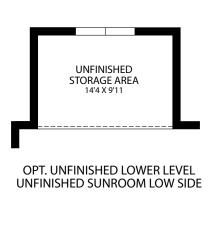


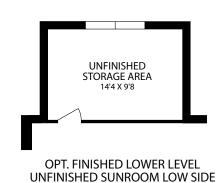
OPT. SWING PATIO DOOR

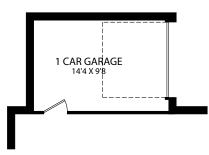


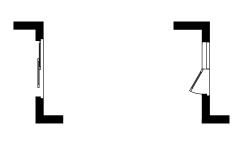








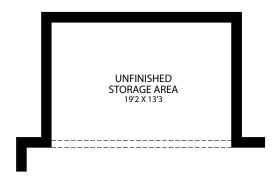




OPT. UNFINISHED LOWER LEVEL SUNROOM GARAGE LOW SIDE

OPT. SUNROOM SLIDING PATIO DOOR LOW SIDE

OPT. SUNROOM SWING PATIO DOOR LOW SIDE





OPT. UNFINISHED LOWER LEVEL UNFINISHED SUNROOM LOW SIDE

OPT. FINISHED LOWER LEVEL FINISHED SUNROOM HIGH SIDE



OPT. FINISHED LOWER LEVEL UNFINISHED SUNROOM HIGH SIDE

